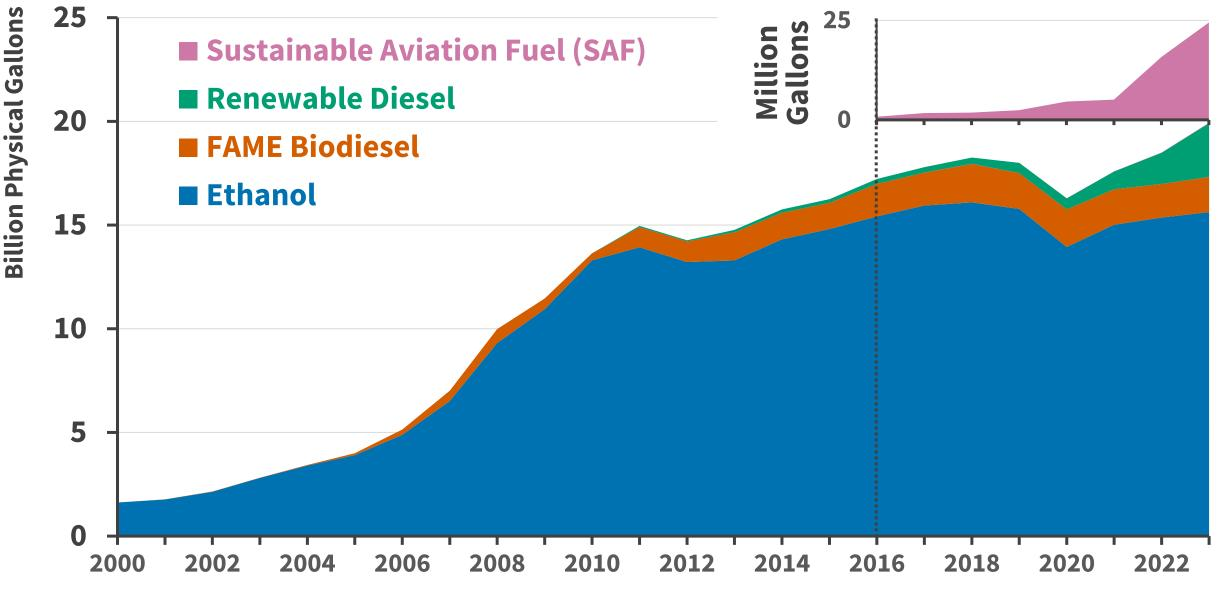
The Outlook for U.S. Biofuels Renewable Diesel and FAME Biodiesel by Scott Irwin



College of Agricultural, Consumer & Environmental Sciences

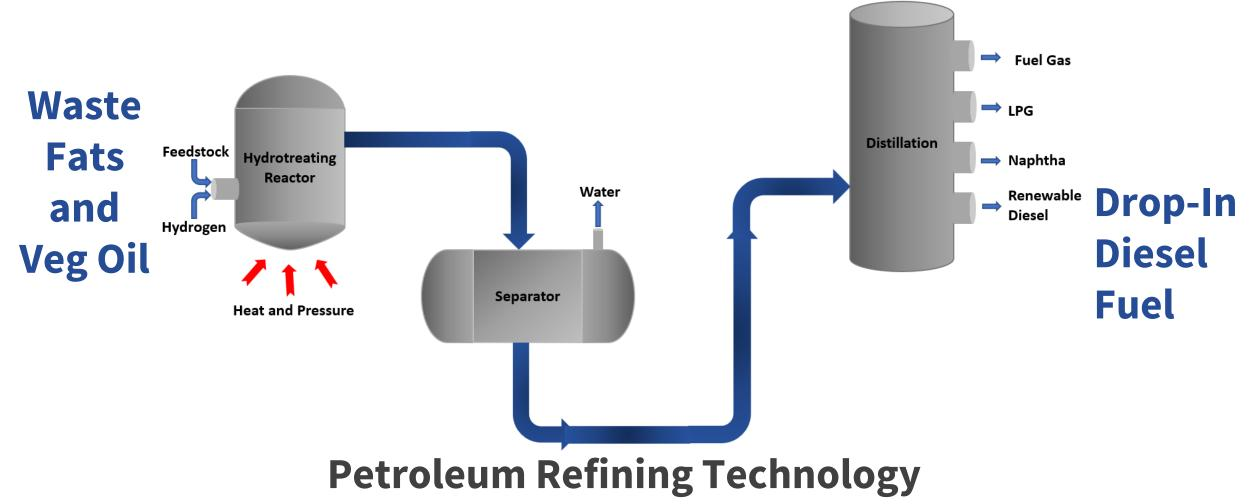
UNIVERSITY OF ILLINOIS URBANA-CHAMPAIGN

U.S. Biofuels Production, 2000 - 2023



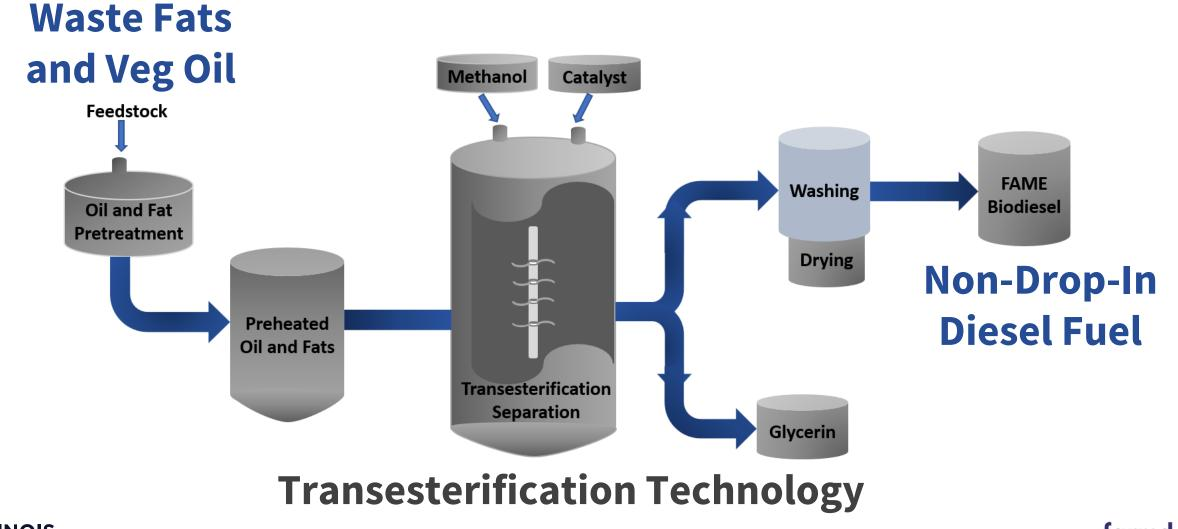
IILLINOIS

HEFA (Hydrotreated Esters and Fatty Acids) Renewable Diesel Production Process



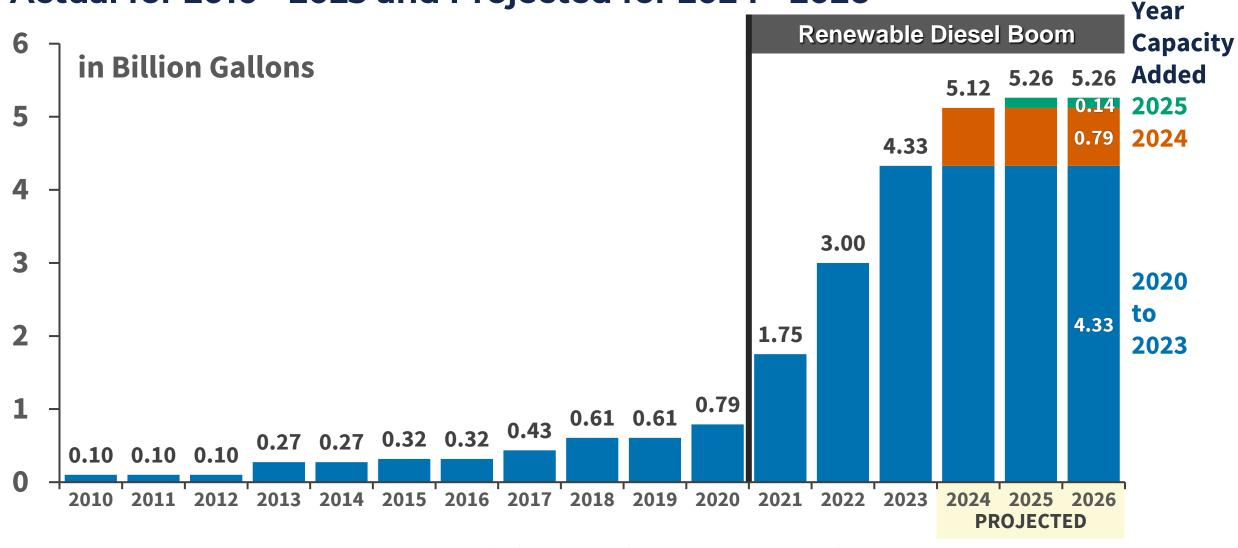
I ILLINOIS

FAME (Fatty Acid Methyl Ester) Biodiesel Production Process



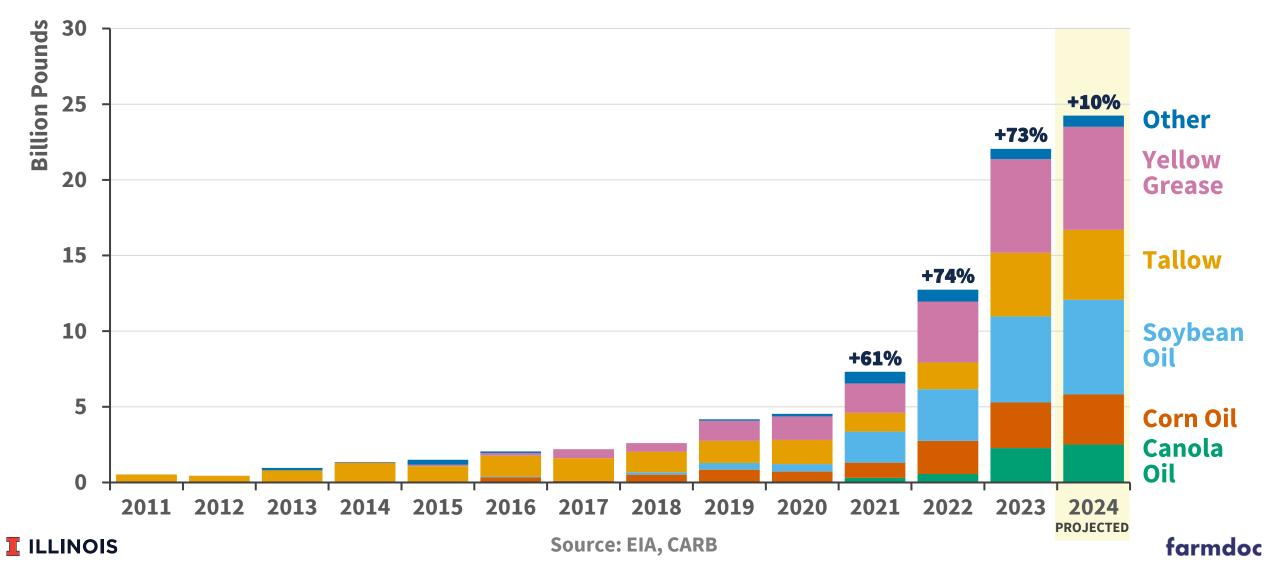

```
farmdoc
```

Annual Nameplate Production Capacity of HEFA Renewable Diesel Plants in the U.S. Actual for 2010 - 2023 and Projected for 2024 - 2026

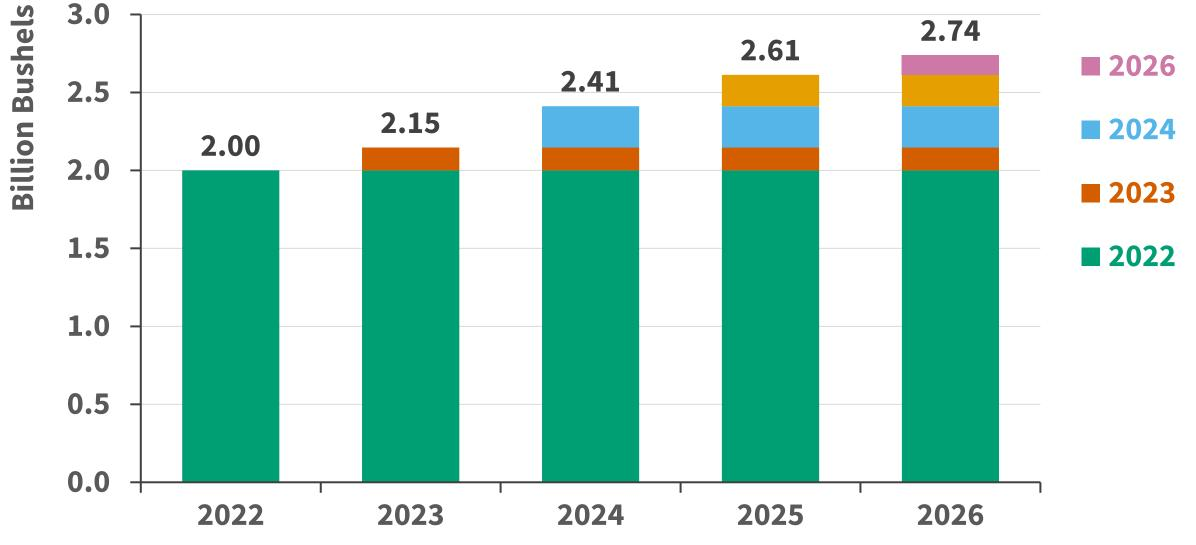


Sources: EIA, Render and Biodiesel magazines, Argus, and other industry sources

Composition of Feedstock Usage for Annual Production of U.S. Renewable Diesel by Volume and Major Feedstock Type, 2011 - 2023 Actual and 2024 Projected



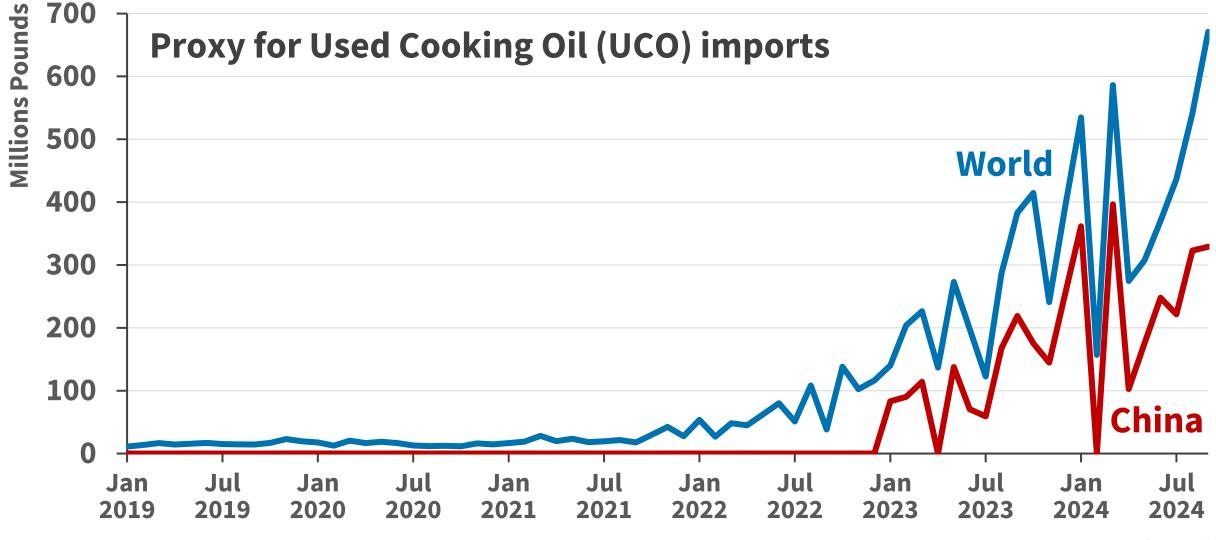
Current and Expected U.S. Soybean Crush Capacity 2022 - 2026



IILLINOIS

Source: American Soybean Association

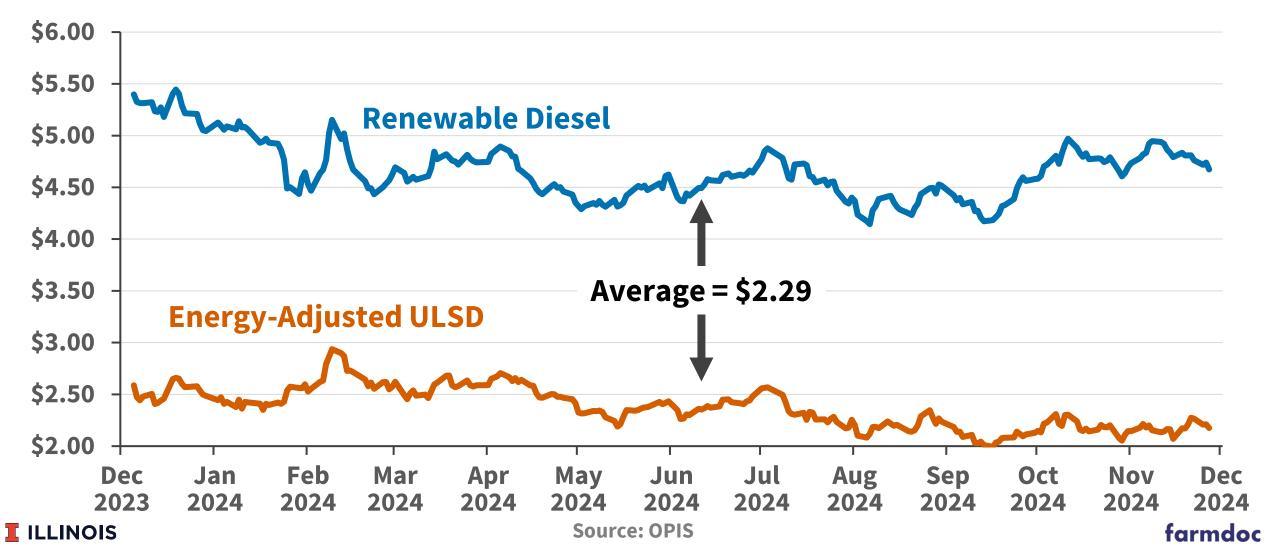
Monthly U.S. Imports of Animal And Vegetable Fats And Oils And Their Fractions, Boiled, Oxidized, Dehydrated, Sulfurized, Etc. Or Otherwise Chemically Modified, January 2019 - September 2024



ILLINOIS

Source: USDA

Daily Renewable Diesel and Energy-Adjusted Ultra Low Sulfur Diesel (ULSD) Prices in Los Angeles in \$/gallon from 12/05/2023 to 11/25/2024



The Policy Stack for Renewable Diesel

1. U.S. Renewable Fuel Standard (RFS) minimum volumetric mandates for biomass-based diesel (renewable diesel and FAME biodiesel)

2. U.S. Blenders Tax Credit (BTC)

\$1 per gallon credit for each gallon of renewable diesel and FAME biodiesel blended with diesel

farmdoc

3. U.S. Import Tariffs

duties on major U.S. import competitors of 54 to 70% per gallon of FAME biodiesel

The Policy Stack for Renewable Diesel

4. State FAME Biodiesel Blend Mandates variety of programs (e.g., Illinois, Minnesota, Iowa)

5. State Low Carbon Fuel Standards (LCFS) variable credits for supplying low carbon fuel into fuel market (California, Oregon, Washington)





Renewable Diesel and FAME Biodiesel Fill Three Buckets in the RFS





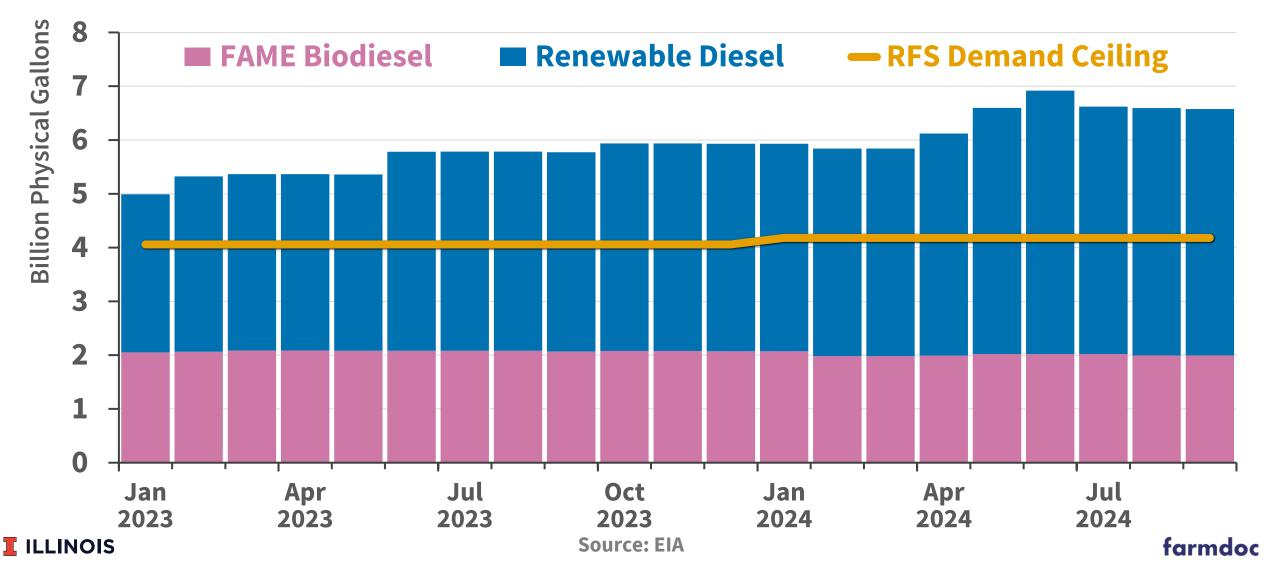


Biodiesel Mandate

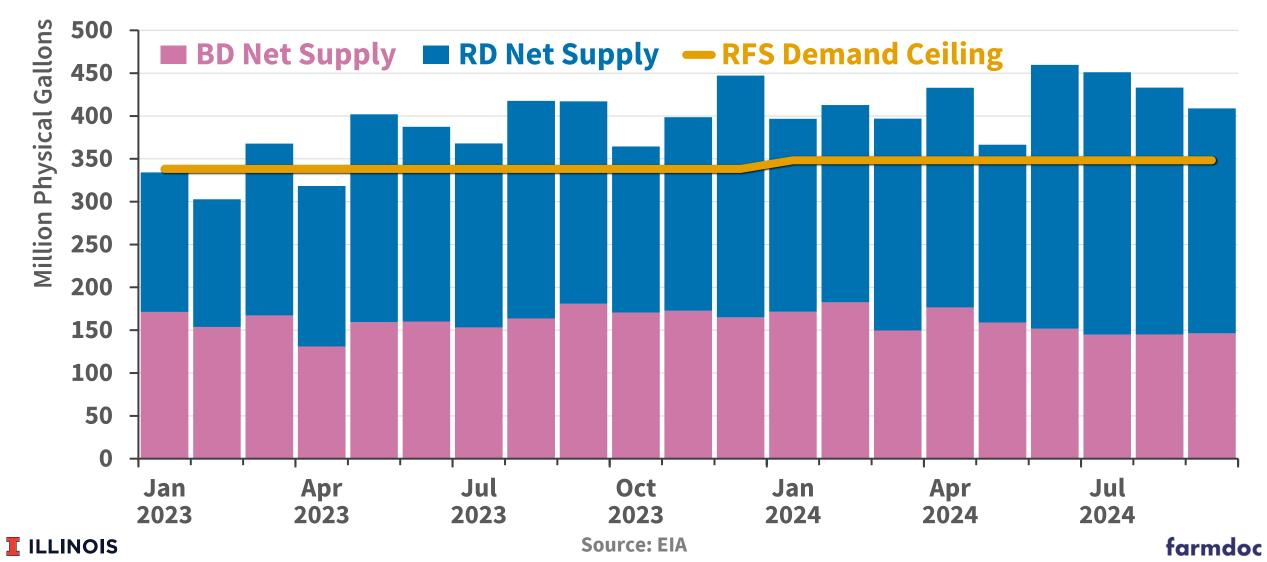
Undifferentiated Advanced Excess of the Advanced Mandate above the Biodiesel Mandate **Conventional Gap** Conventional Mandate above E10 Blend Wall

**2023-25 RFS renewable volume obligations (RVOs) imply these three buckets add up to a maximum demand for renewable diesel and FAME biodiesel of 4.1 to 4.6 billion gallons per year

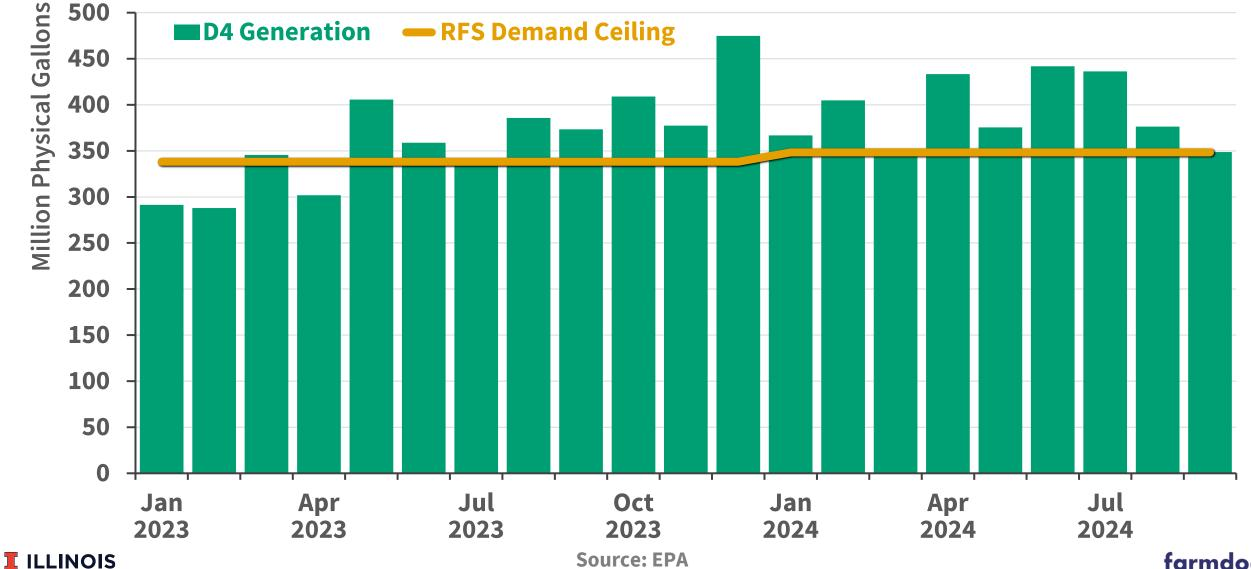
Operable FAME Biodiesel and Renewable Diesel Production Capacity in the U.S. vs. Annual RFS Demand Ceiling January 2023 - September 2024



Monthly FAME Biodiesel and Renewable Diesel Net Supply (domestic + imports - exports) vs. RFS Demand Ceiling in U.S. January 2023 - September 2024

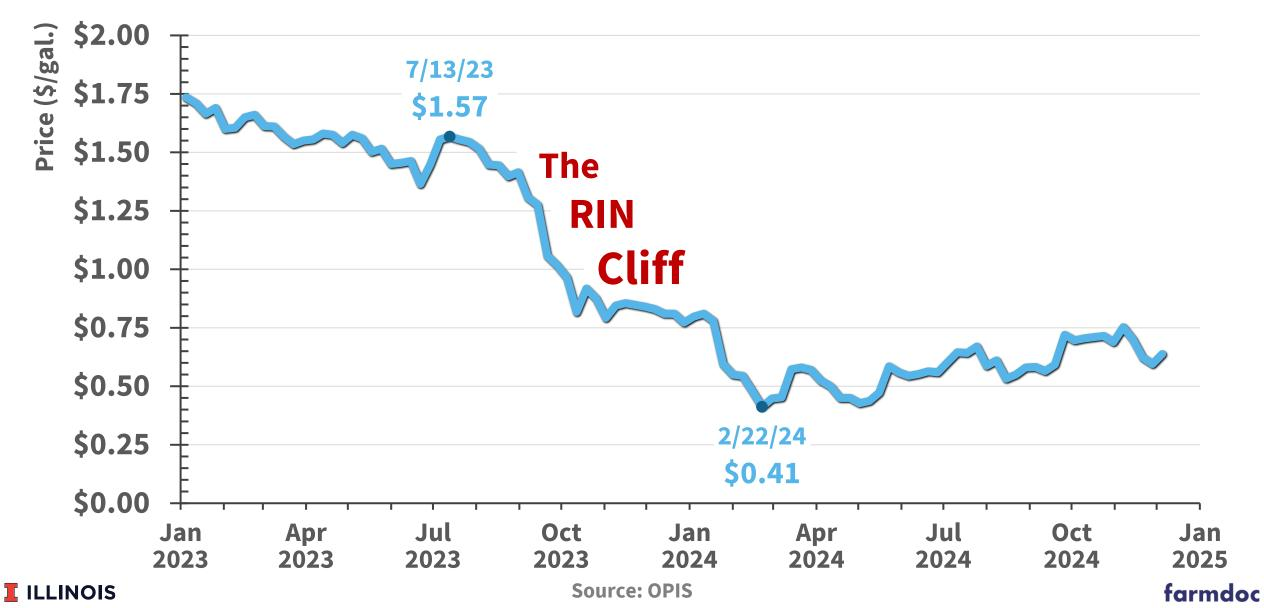


Monthly D4 RIN Generation Net of Exports vs. RFS Demand Ceiling in the U.S., January 2023 - September 2024

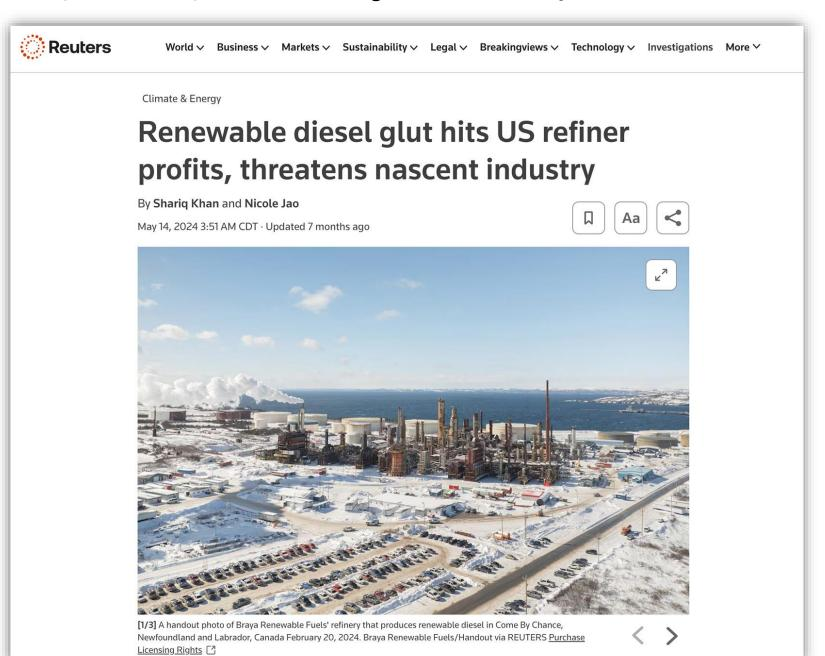


Source: EPA

Weekly (Thursday) D4 Biomass-Based Diesel RIN Price January 5, 2023 - December 5, 2024



www.reuters.com/markets/commodities/renewable-diesel-glut-hits-us-refiner-profits-threatens-nascent-industry-2024-05-13/



farmdoc

https://www.reuters.com/business/energy/ chevron-idles-two-us-midwest-biodiesel-plants-profits-slip-2024-03-01/

World 🗸 🛛 Business 🗸 🛛 Markets 🗸 🛛 Sustainability 🗸 Legal 🗸 🖉 Breakingviews 🗸 Technology 🗸 Investigations 🛛 More 🗠

Aa

Climate & Energy

Reuters

Chevron idles two US Midwest biodiesel plants as profits slip

By Laura Sanicola

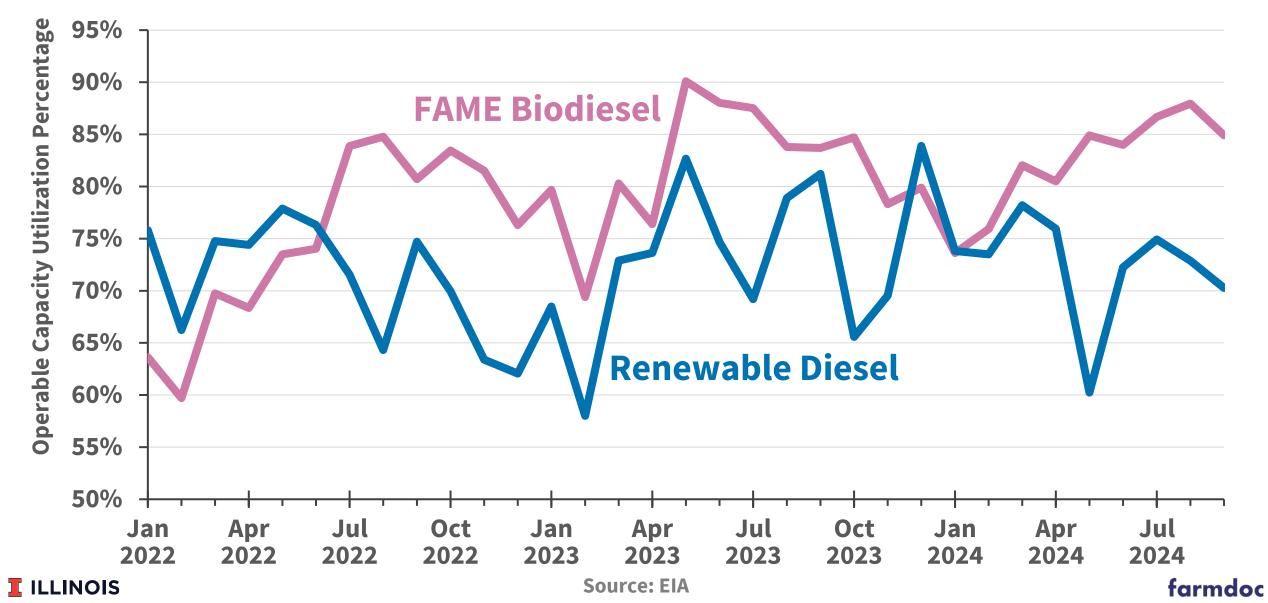
March 1, 2024 5:03 PM CST · Updated 9 months ago



A Chevron gas station sign is seen in Austin, Texas, U.S., October 23, 2023. REUTERS/Brian Snyder/File Photo Purchase Licensing Rights [

"Chevron idled plants in Ralston, Iowa, and Madison, Wisconsin, that combined can process 50 million gallon per year of biodiesel"

FAME Biodiesel and Renewable Diesel Operable Capacity Utilization in the U.S., January 2022 - August 2024



Why Has FAME Biodiesel Been So Resilient?

- FAME biodiesel costs less to produce than renewable diesel
 - 7.5 pounds of feedstock per gallon for FAME vs. 8.5 pounds for renewable diesel
 - For same feedstock, renewable diesel feedstock costs are at least 10% higher
 - Other variable costs (natural gas, electricity, catalysts) also higher for renewable diesel

Why Has FAME Biodiesel Been So Resilient?

- FAME biodiesel state-level mandates and tax incentives provide a floor on demand
- A blend of FAME and renewable diesel is popular with users (e.g., 80% RD/20% FAME) because FAME adds lubricity to the relatively "dry" renewable diesel
- FAME demand is less dependent on LCFS credit values for profitability than renewable diesel



Why Has FAME Biodiesel Been So Resilient? Bottom-line: Projections of the demise of the FAME biodiesel industry in the U.S. were premature



Optionality of HEFA Renewable Diesel Plants First type of optionality is to convert back to processing crude oil

- Chevron's El Segundo, California plant, with a nameplate capacity of 184 million gallons per year, switched back to processing crude oil in 2024

- Not clear how widespread this optionality is across renewable diesel plants

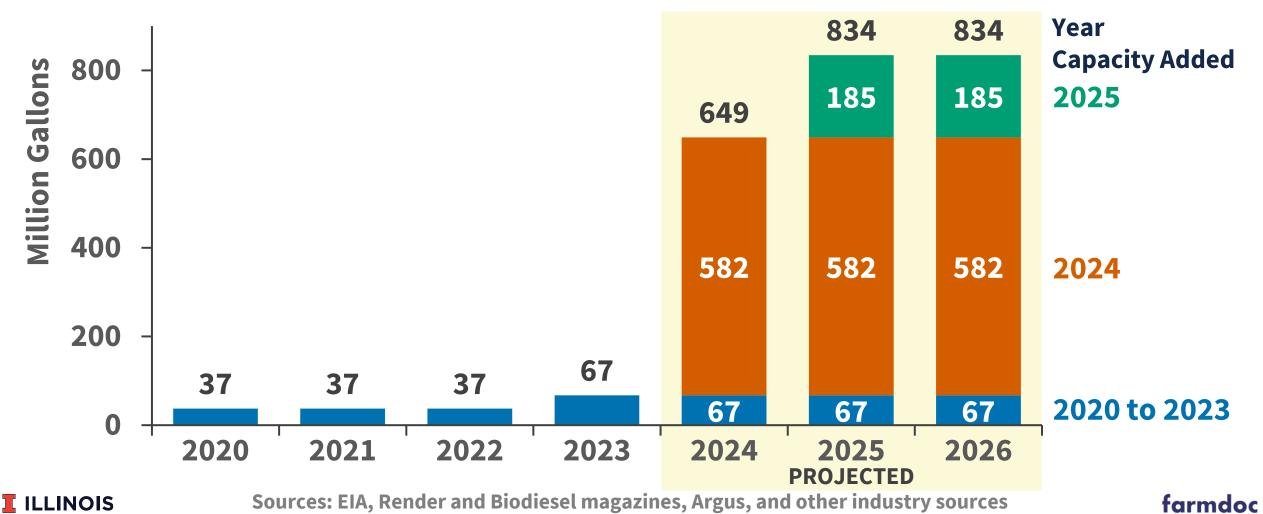


Optionality of HEFA Renewable Diesel Plants Second type of optionality is to convert capacity to producing sustainable aviation fuel (SAF)

- Requires substantial additional investment

- Less SAF made per unit of feedstock than renewable diesel because of additional hydrocracking required to produce SAF
- Higher production of lower valued co-products

Maximum Annual Nameplate Capacity for Sustainable Aviation Fuel (SAF) Production at HEFA Renewable Diesel Plants in the U.S., Actual for 2020 - 2023 and Projected for 2024 - 2026

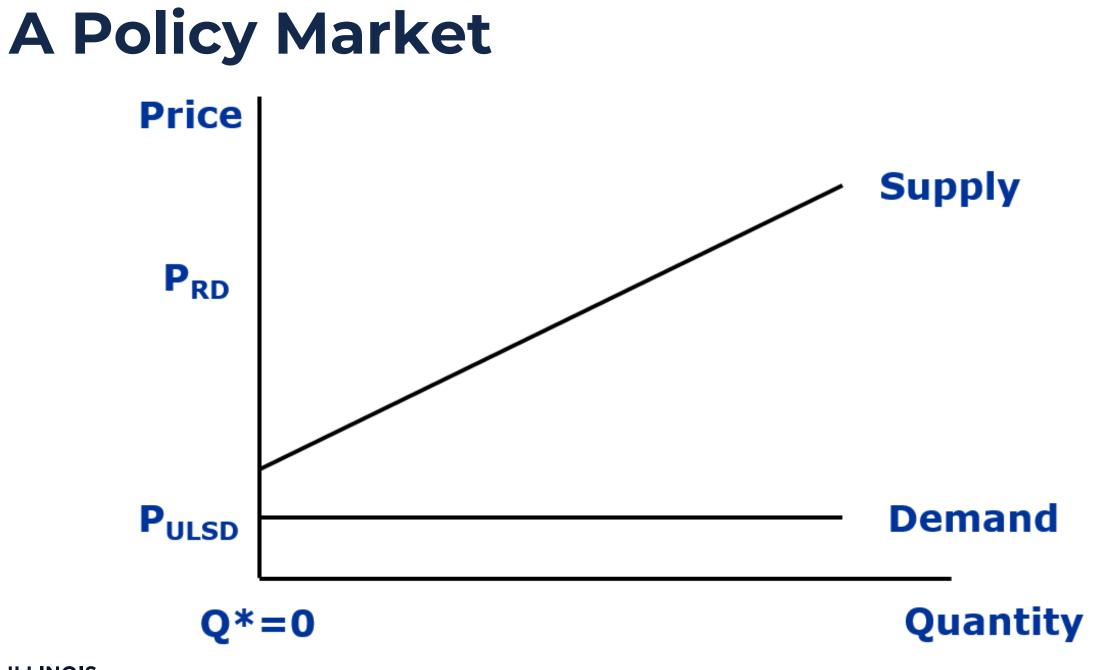


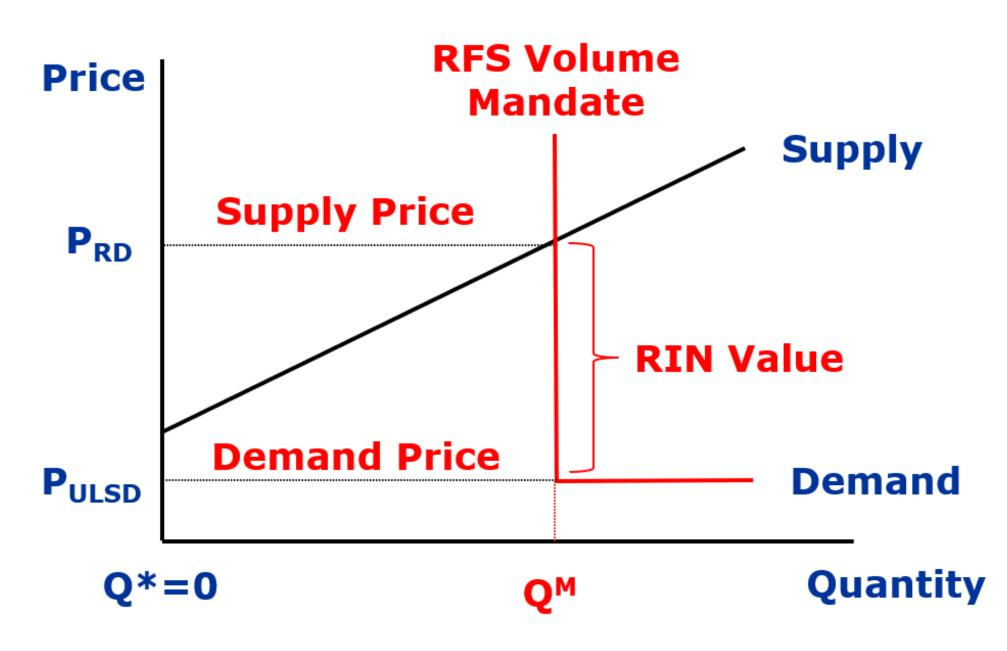
What are Key Policy Impacts for Renewable Diesel and FAME Biodiesel in the U.S.?

The answer depends on who is asking the question?

- Farmers
- Biofuel producers
- Refiners
- Consumers

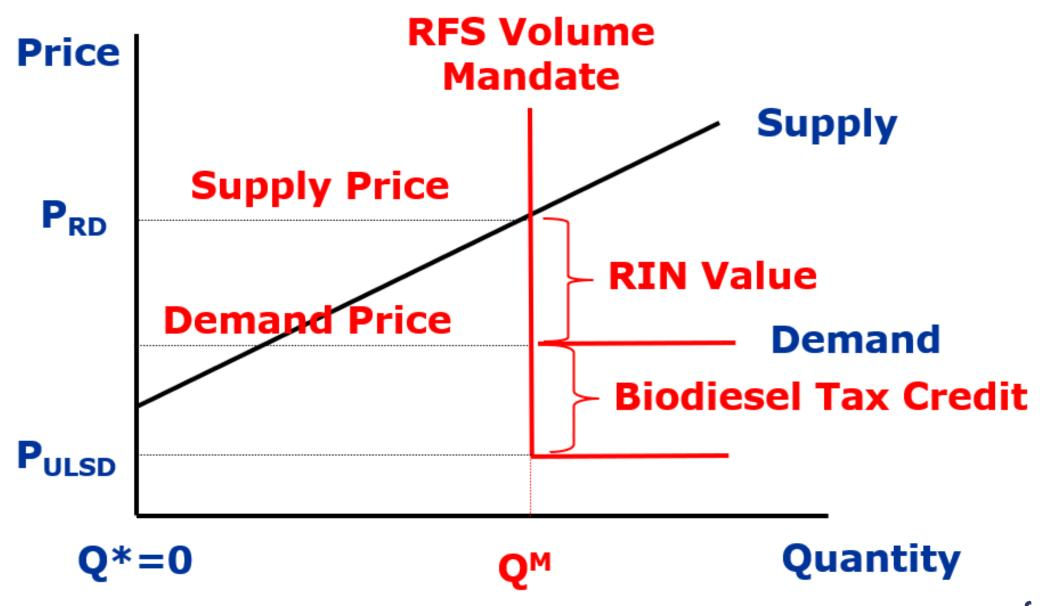




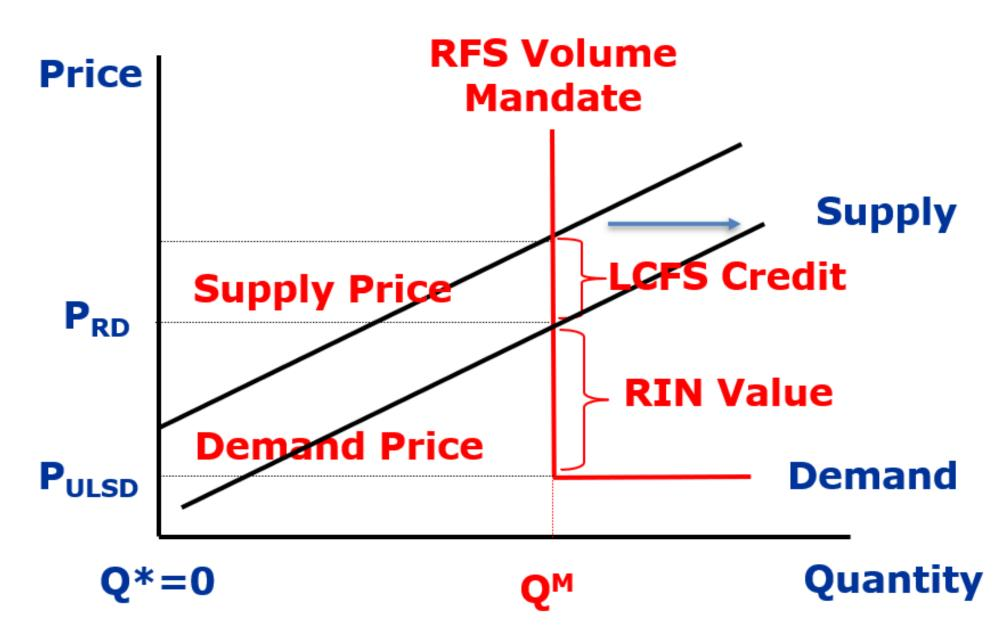


I ILLINOIS

```
farmdoc
```




```
farmdoc
```



Summary: Key Policy Impacts for Renewable Diesel and FAME Biodiesel

RFS mandate set the total size of the domestic market for renewable diesel and FAME biodiesel

All other policies are distributional:

- Consumer vs. taxpayer cost: BTC, LCFS
- Domestic vs. imported RD/FAME? BTC, LCFS
- Location of RD/FAME usage? LCFS
- Type of feedstock? LCFS
- Domestic vs. imported feedstock? Import tariffs



Implemented EPA Renewable Volume Obligations (RVOs) for 2023, 2024, and 2025 and Estimated Maximum Biomass-Based Diesel (BBD) Needed for Compliance

Category	2022	2023	2024	2025
Panel A: EPA RVOs (RIN gallons)				
(1) Total	19.44	21.89	22.50	23.51
(2) Advanced	5.27	6.13	6.82	7.72
(3) Cellulosic	0.58	0.87	1.13	1.45
(4) Biomass-Based Diesel	4.13	4.67	5.08	5.64
(5) Undifferentiated (2)-(3)-(4)	0.56	0.60	0.61	0.63
(6) Conventional (1) - (2)	14.18	15.76	15.68	15.79
Panel B: Maximum Demand for Biomass-Based Diesel (wet physical gallons)				
(6) Biomass-Based Diesel [(4) - D4 OTHER)/1.6	2.57	2.90	3.09	3.42
(7) Undifferentiated [(5) - D5]/1.6	0.14	0.22	0.23	0.24
(8) Conventional [(6) - ETH]/1.6	0.10	0.94	0.86	0.93
(9) Total (6)+(7)+(8)	2.81	4.06	4.18	4.59

Wildcard #1: RFS RVOs

Proposed rulemaking for 2026-2028 was due before the end of 2024

- Biden Administration EPA kicked the can to March 2025
- New Trump Administration EPA will propose rulemaking for 2026-2028 sometime in 2025





Wildcard #1: RFS RVOs

The players

- Ag will push for higher conventional and advanced RVOs
- Some refiners may push for higher advanced RVOs because of investment in renewable diesel plants
- Some merchant refiners will push for SREs and/or lower conventional RVOs
- Environment and climate groups will not have much input

A good starting point is to assume that Trump 1.0 approach to setting RVOs will be similar under Trump 2.0

Wildcard #2: 45z Clean Fuels Production Tax Credit

- 1. Scheduled to replace the \$1 per gallon "biodiesel" blenders tax credit starting in 2025 (expires in 2027).
- 2. Only domestically produced clean fuels are eligible for new credit
- 3. Credits keyed to carbon intensity (CI)scores as determined by the GREET model

Wildcard #2: 45z Clean Fuels Production Tax Credit

- 4. Must have a CI score of 50 kg CO₂/MM BTU or less to earn credit (corn ethanol without carbon sequestration unlikely to qualify)
 - Renewable diesel made from soybean oil may receive @ 30 cents per gallon
 - Renewable diesel made from used cooking oil may receive @ 65 cents per gallon

Wildcard #2: 45z Clean Fuels Production Tax Credit

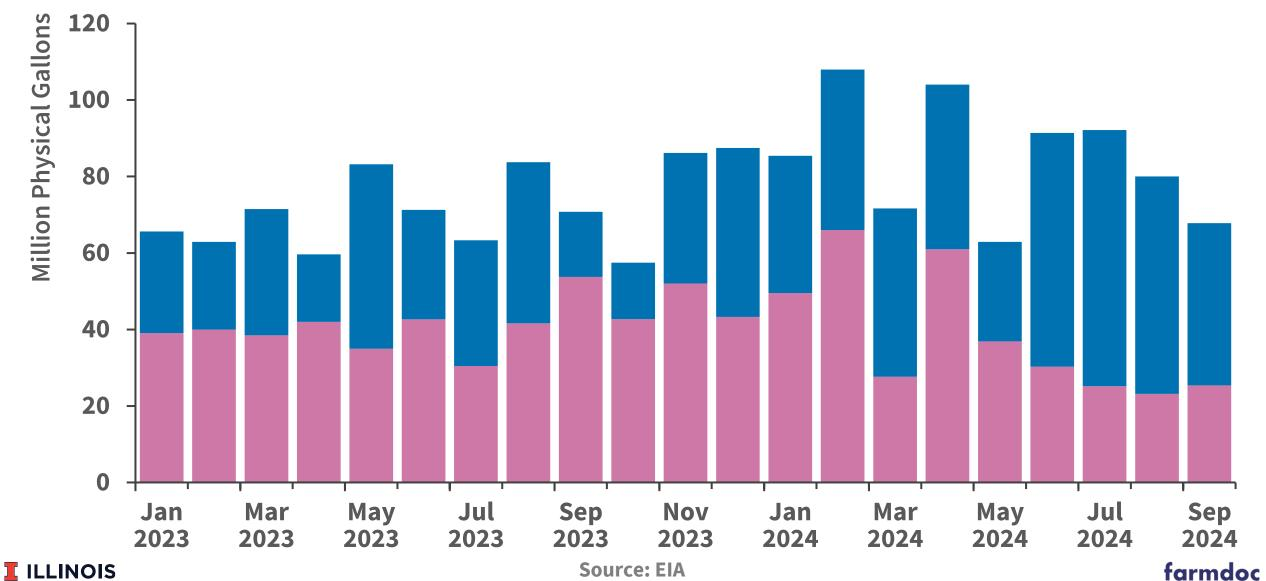
5. Important trade impacts possible

- Reduce renewable diesel and FAME biodiesel imports to the U.S.
- Increase renewable diesel exports from the U.S., especially to Canada

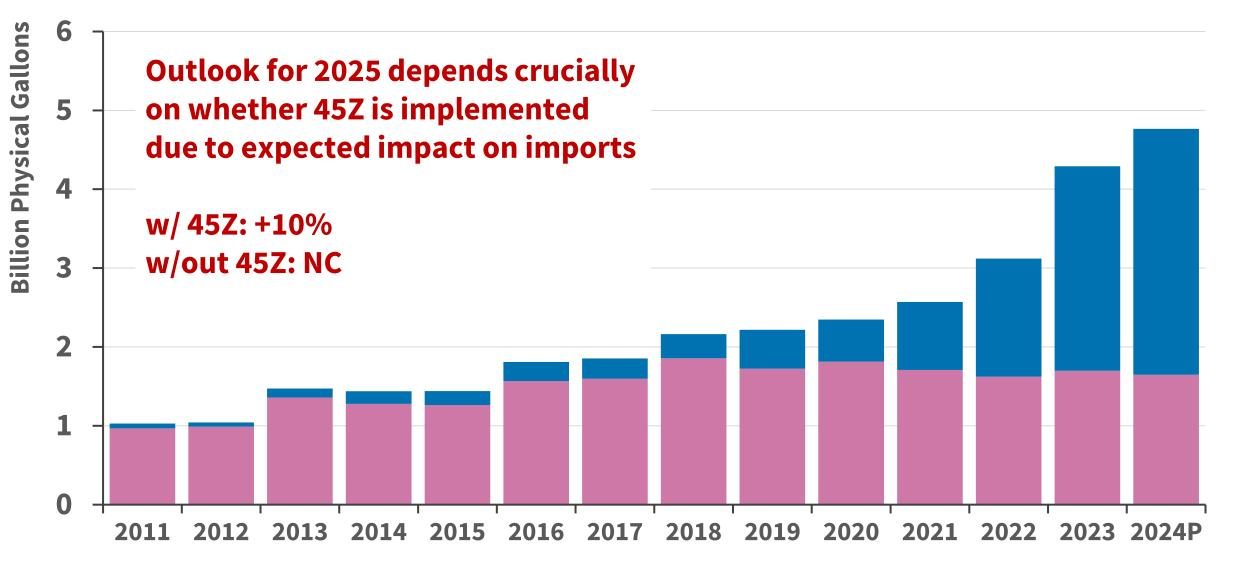




Monthly FAME Biodiesel and Renewable Diesel Imports into the U.S., January 2023 - September 2024



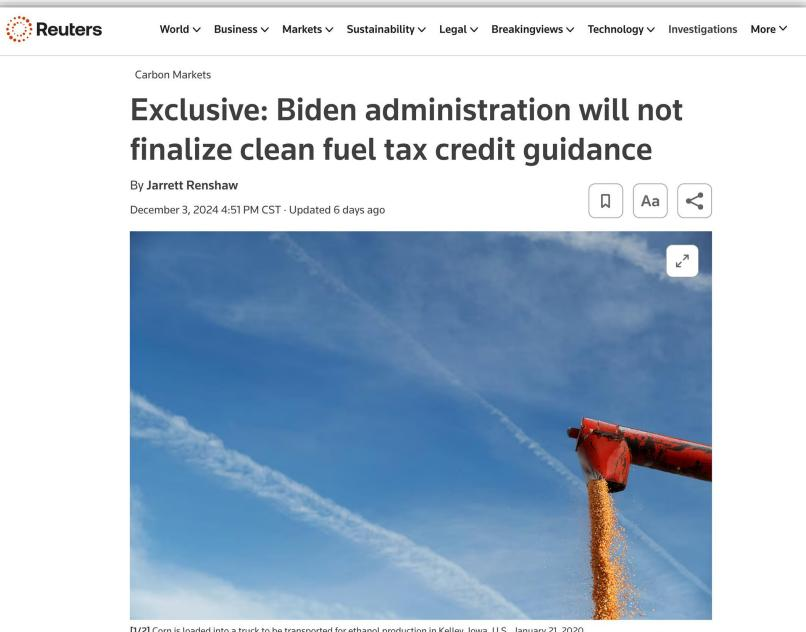
U.S. FAME Biodiesel and Renewable Diesel Production 2000 - 2024P



I ILLINOIS

farmdoc

https://www.reuters.com/business/energy/biden-administration-will-not-finalize-clean-fuel-tax-credit-guidance-2024-12-03/



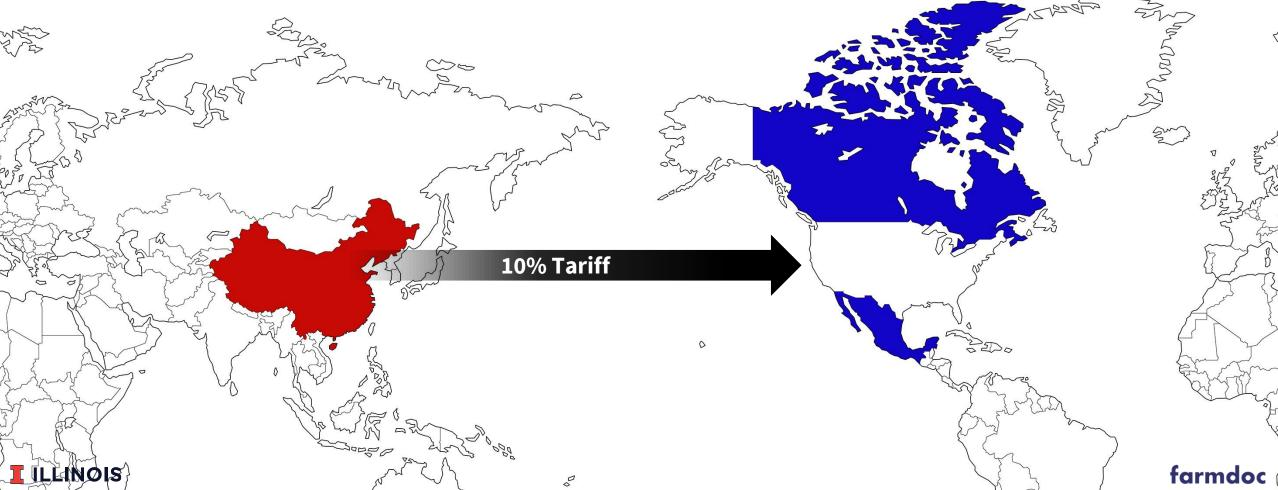
[1/2] Corn is loaded into a truck to be transported for ethanol production in Kelley, Iowa, U.S., January 21, 2020. REUTERS/Shannon Stapleton/File Photo Purchase Licensing Rights [7]

>

farmdoc

Wildcard #3: Trade Wars

Trump plans to impose 25% tariffs on Canada and Mexico and an additional 10% tariff on goods from China



Wildcard #3: Trade Wars

Within biofuels, political pressure to impose punitive tariffs on renewable diesel feedstock imports, especially used cooking oil (UCO) from China

- Idea that renewable fuels should be "American made"
- Intersects with downturn in ag economy
- Possible exclusion of imported feedstock from 45Z eligibility or a revised blender tax credit

Wildcard #3: Trade Wars

Tit-for-tat reaction of other countries to imposition of new tariffs is very unpredictable and can set off damaging economic chain reactions

ILLINOIS



Daily Cash Soybean Export Price at New Orleans, Louisiana and Paranagua, Brazil, January 1, 2014 - December 31, 2019



Conclusions

- Outlook for renewable diesel and FAME biodiesel is highly uncertain
- Biggest uncertainty is how new Trump administration will set RVOs for 2026-2028
- Implementation of 45Z tax credit is another major source of uncertainty

"Policy markets are most uncertain when policy is uncertain"



farmdoc Sponsors

TIAA Center for Farmland Research

COBANK COMPER FINANCIAL **CORTEVA** agriscience









farmdoc Educational Partners



College of Agricultural, Consumer & Environmental Sciences

UNIVERSITY OF ILLINOIS URBANA-CHAMPAIGN

Department of Agricultural & Consumer Economics


Illinois Extension



Gardner Agriculture Policy Program



Thank You for joining us!



Visit us at

farmdocDAILY .Illinois.edu

Subscribe for Latest News Updates





College of Agricultural, Consumer & Environmental Sciences

UNIVERSITY OF ILLINOIS URBANA-CHAMPAIGN



For the webinar archives and 5-minute farmdoc Subscribe to our channel YouTube.com/@farmdoc

